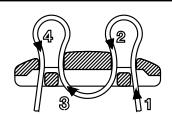
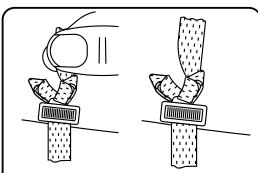
## **Beiter**

## The Baitar ARMGUARD

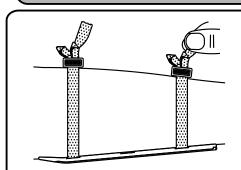


Insert the Rubber Bands as displayed to avoid malfunction.

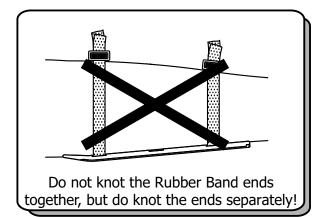


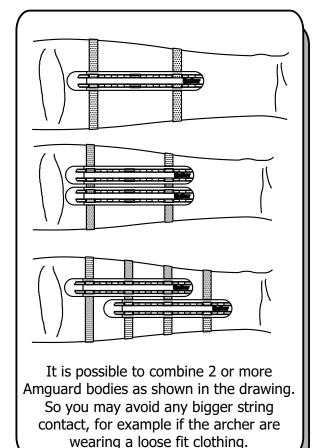
If you have to cut the Rubber Band insert the fastener and use a lighter to burn the ends of the Rubber Band.

Make a knot at both ends of the Rubber Band!



If you want to fit the Armguard to your arm, simply pull **one** end of the Rubber Band. Pressing the Fastener you release it.







A fastener can be used in combination with a rubber band to make an ideal fit for almost any finger tab. Following items can be ordered for this purpose:

ARG15 Rubber Band 15cm ARF35 Fastener Heavy Orange



**HINT: Fluor Pins** may be easily stored in the Beiter Armguard (as shown in the picture!)